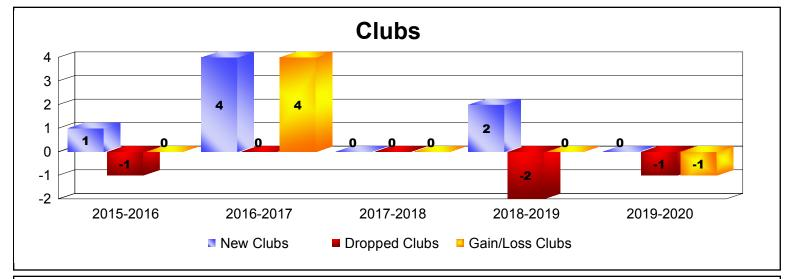
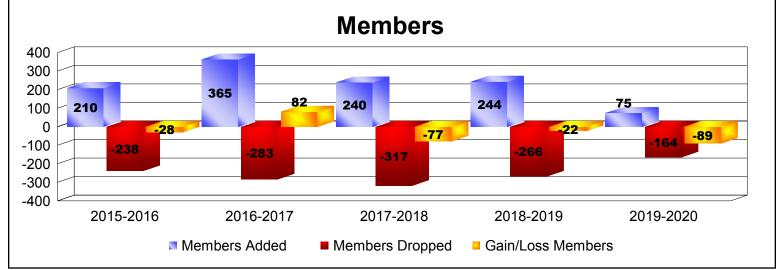
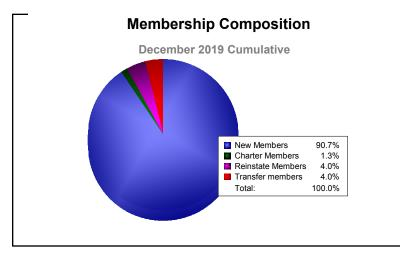
District 32 S

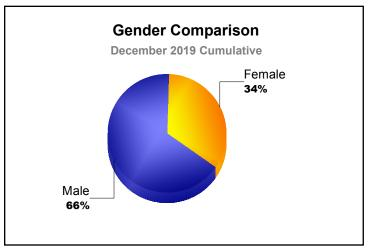
As of December 2019 Cumulative

Year	New Clubs	Dropped Clubs	Gain/ Loss Clubs	New Members	Charter Members	Reinstate Members	Transfer Members	Total Member Added	Total Members Dropped	Gain/ Loss Members
2015-2016	1	-1	0	172	22	2	14	210	-238	-28
2016-2017	4	0	4	239	107	7	12	365	-283	82
2017-2018	0	0	0	215	1	5	19	240	-317	-77
2018-2019	2	-2	0	154	69	8	13	244	-266	-22
2019-2020	0	-1	-1	68	1	3	3	75	-164	-89
Average	1	-1	1	170	40	5	12	227	-254	-27









MBR0065 Page 1 of 1 1/6/2020 4:34:55AM